## Welch West Highlands Railroad

PORTHMADOG TO FFESTINIOG

## History

- Established by Act of Parliament in 1832
- First authorized to use 600 mm Gauge 23.5"
- Original line built as consistent grade gravity incline as main use was for Slate mines
- Horses used to haul umpty carts back to top
- Horses rode down in "dandy wagons" where they were fed and watered

## Passenger Service

- In 1846 an act was passed in parliament mandating all Steam powered railroads must use standard gauge track
- But, because their founding date was prior to the act, Welsh Highlands were grandfathered in to carry passenger traffic on narrow gauge
- ► Thus, they became the first narrow gauge authorized for passenger service in 1863, and began service in 1865

## Introduction of Steam power

- First steam loco was put in service in 1863
- ▶ It was an 0-4-0t+t called Topsy
- It is still operational and is used on special occasions
- Became the testbed for Robert Fairlie's Double Engine design
- These engines are not only still in use but are still built in their Boston Lodge shops
- An attempt at electrification was aborted by WWI and never resumed

#### Trouble arrives

- Following WWI things went reasonably well until 1939 and WWII
- Slate production fell off as most of the mines closed
- Passenger service was totally cut off so as not to be targets of opportunity
- Much of the lines were dismantled during the scrap metal drive for WWII

# Tourism saves the Day

- In 1951, a small group of devoted railroaders formed the Ffestiniog Railway Trust to restore the line
- ► A major issue arrived in 1955 with the Tanygrisiau reservoir being built that flooded part of the original trackage
- by 1965 the group had rebuilt the line over the Great Deviation
- The massive boost in electric power that was promised by the reservoir has never come to reality









### **Boston Lodge**

This is the shop area for the line and the foundry for building and restoring locomotives

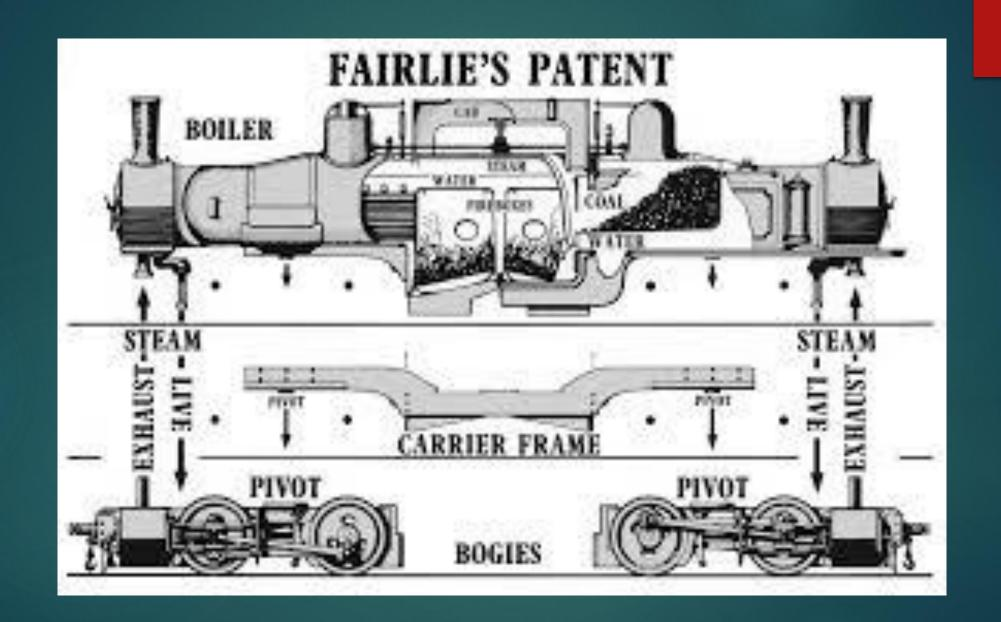




## Fairlie's Locomotives


- ► Available as double ended or single ended
- ► The double uses 2 articulated power bogies, one boiler, with the crew in the middlegoes around sharp curves efficiently
- ▶ Is about 32' long
- ▶ Was first built in 1866
- New versions have been completed in 1992,2002,2013,2020, and there are 2 in production currently
- ► Bachmann Europe makes models in N Scale



























alamy

Image ID: M1RRNF www.alamy.com




















▶ <a href="https://www.festrail.co.uk/video-history/">https://www.festrail.co.uk/video-history/</a>

https://www.bing.com/videos/riverview/relatedvide o?&q=Ffestiniog+to+Porthmadog&&mid=E80573C24 1E5432E1222E80573C241E5432E1222&&FORM=VRDG AR

